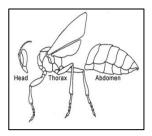
## **INSECT INVESTIGATION:**

## K-2 Instruction Guide


This activity focuses on looking for animals you probably see every day: Insects! You might think insects are creepy or have too many legs, but insects are actually an important part of nature! They help create soil, are food for different animals, and pollinate fruits, flowers, and vegetables!



Insects have special body parts to survive in their habitat. They have wings to fly, legs to crawl, and antennas to smell. Their bodies are divided into 3 parts: the head, the thorax (the central body part), and the abdomen (the largest body part).

This activity will work best with a small cup to collect insects in. When collecting, make sure to be gentle.

Insects might look tough, but we want to handle them with lots of respect! You can use your fingers or a small leaf or stick to gently guide insects into your cup. Once you've finished looking at your insect, please release it carefully close to where you found it.






Fold this sheet in half along the dotted line, grab a pencil, a cup if you have one, and head outside to explore!

## INSECT INVESTIGATION K-2

Draw a line connecting the parts of the ladybug to their name. Look back to your instruction sheet if you need help.




Wings

Legs

Antennae

If you have a cup, carefully collect an insect inside. Look from the top of your cup and draw it in the space below. If you don't have a cup, you can still find an insect to draw, it just might move around a bit more!





All done? See how many different types of insects you can find around your neighborhood!